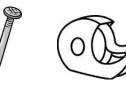




2-liter soda bottles



Scissors Nail



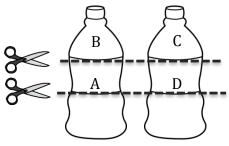
Tape

Shredded recycled paper

2 handfuls soil from garden or compost

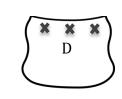
Fruit or vegetable waste

Procedure:

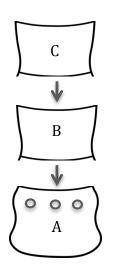


1 Cut bottles along the dotted line

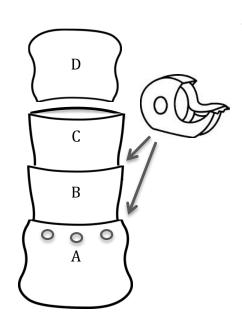




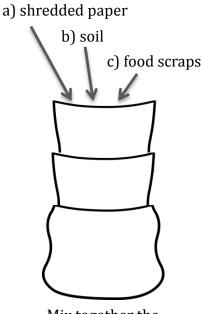
 $2 \begin{array}{c} \text{Poke holes in the} \\ \text{bases of each bottle} \end{array}$



3 Insert part B into part A Insert part C into part B



 $4^{\rm Seal\,parts\,A,\,B,}$ and C with tape



5 Mix together the constituents

Care:

- 6
- 1. Add one handful new food waste each week and mix.
- 2. If needed, add water to maintain moisture like a rung out sponge.